Description

Reconstruction Capital II ("RC2" or the "Fund") is a closed-ended, absolute return driven investment fund, incorporated in the Cayman Islands. The fund invests in Private Equity & Listed Securities in South-East Europe. RC2 was admitted to the AIM market of the London Stock Exchange in December 2005 raising ϵ 24m initially, with two follow-on offerings in May-06 and Dec-07 raising a further ϵ 40m and ϵ 71m net of expenses respectively. New Europe Capital Ltd (London) is the investment manager to RC2. New Europe Capital SRL (Bucharest) and New Europe Capital DOO (Belgrade) are the investment advisers to RC2.

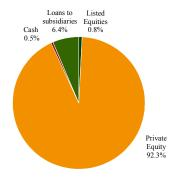


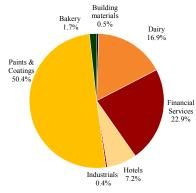
Statistics	V retu	ırns	ıs			Share price / NAV per share (€)		
NAV per share (6)	0.3436		2010	2011	2 0 12	2 0 13	2 0 14	€1.20 ——NAV ——Price
Share price (6)	0.1250	Jan	1.36%	-0.54%	0.12%	-3 1.58%	-0.65%	€1.10 per share per share
Total NAV (€m)	34.4	Feb	0.03%	0.24%	-9.69%	-0.51%	-0.34%	€1.00
Mk Cap (€m)	12.5	Mar	2.07%	2.48%	-0.50%	-0.62%	2.94%	€0.90
# of shares (m)	100.0	Apr	15.60%	0.70%	-0.66%	0.29%	2.73%	€0.80
NAV return since inception	-64.08%	May	-5.42%	0.55%	-4.98%	-33.53%		€0.70
12-month NAV CAGR	-42.34%	Jun	-1.57%	0.25%	-1.47%	-0.85%		€0.60
NAV annualized Return*	-11.56%	Jul	0.53%	0.13%	-0.73%	-0.28%		€0.50
NAV annualized Volatility*	20.62%	Aug	0.07%	-1.10%	0.61%	1.2 7%		€0.40
Best month (NAV)	15.60%	Sep	-0.62%	-1.25%	0.01%	-0.69%		€0.30
Worst month (NAV)	-33.53%	Oct	0.96%	2.63%	-0.82%	-0.72%		€0.20
# of months up (NAV)	50	Nov	- 1.15%	-0.25%	-0.36%	0.43%		€0.10
# of months down (NAV)	50	Dec	-0.06%	-0.49%	0.29%	-16.44%		10000 00000 00000 000000 0000000000000
*since inception		YTD	11.07%	3.32%	- 17.17%	-62.64%	4.70%	Jan/IQ Augilt Jan/IQ Augilt Jan/II Ja

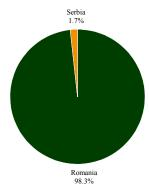
Portfolio Structure by Asset Class

Equity Portfolio Structure by Sector

Portfolio Structure by Geography







Note: EPH investment included under Other

Note: EPH investment included under Serbia

Commentary

RC2'a NAV per share increased by 2.7% in April, as a result of it receiving EUR 0.5m in dividends from Top Factoring Group over the month, and the share price of Albalact S.A. increasing by 10.5% in euro-terms over the month.

Further information on RC2 and its investee companies is available in the Quarterly Report for the quarter ended 31st March 2014.



Investment Manager